

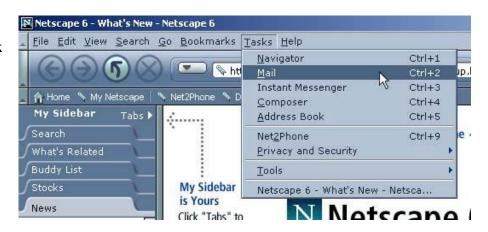
47 North Jackson Street Frankfort, IN 46041 Phone (765) 659-4671 Fax (765) 654-7106

Internet Support: internet@accs.net Web Site: www.accs.net

Setting up **Netscape 6** for e-mail

Step 1

Inside of Netscape6, **click** on 'Tasks' and then **click** on 'Mail'.





Step 2

Now we are inside of Netscape Composer. Next, click on 'Edit' and 'Mail/News Account Settings'.

Step 3

Now **click** on the 'New Account' button as shown.





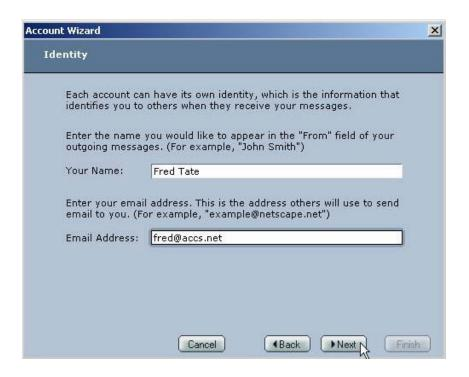
47 North Jackson Street Frankfort, IN 46041 Phone (765) 659-4671 Fax (765) 654-7106 Internet Support: internet@accs.net

Internet Support: internet@accs.net
Web Site: www.accs.net

Setting up **Netscape 6** for e-mail

Step 4

On this screen simply type in your Full name and your email address in the spaces provided. Then **click** on the '**Next**' button.



tion
erver
ype of incoming server you are using.
e: POP Mail Server 🔻
ame of your incoming server. (For example, spe.net")
ne: mail.accs.net
MTP) Server ame of your outgoing (SMTP) server. (For example, cape.net")
ne: mail.accs.net

Step 5

Next, type in 'mail.accs.net' into both of the spaces labeled 'Server Name' exactly as shown. Once this is complete click on 'Next' button.



47 North Jackson Street Frankfort, IN 46041 Phone (765) 659-4671 Fax (765) 654-7106 Internet Support: internet@accs.net Web Site: www.accs.net

Setting up **Netscape 6** for e-mail

Step 6

Now type in your ACCS username (this will probably match the username that you use to dial into the internet). Then **click** on the 'Next' button.



ount Wizard			
Account Name			
Enter the name example, "Work	by which you woul Account", "Home i	d like to refer to this Account" or "News Ac	account. (For count")
Account Name:	fred@accs.net		- i
	1		

Step 7

Type in your full email address (yourname@accs.net) and **click** 'Next'.



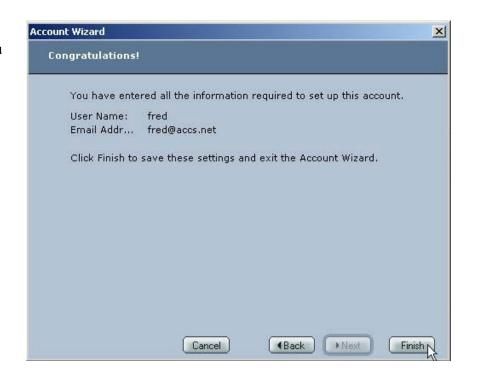
47 North Jackson Street Frankfort, IN 46041 Phone (765) 659-4671 Fax (765) 654-7106

Internet Support: internet@accs.net Web Site: www.accs.net

Setting up **Netscape 6** for e-mail

Step 8

This is the last screen, you have completed setting up your email. Click on the 'Finish' button to save the new email settings. Now close everything including Netscape Composer. The next time you open Netscape 6 - Composer it will be using your ACCS account.



Free Internet Technical Support

Phone: (765) 659-4671 Email: internet@accs.net Hours: Mon-Fri 8a-5p Remember if you have any trouble please give us a call. We have professionals on staff that have experience troubleshooting/ fixing all sorts of networking and computer hardware problems. ACCS has been building/maintaining business networks and computers for over 20 years!